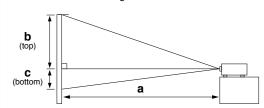
SPECIFICATIONS

Model name		CP-X3020	CP-X2520			
Liquid crystal panel						
		0.63 type (inch), 1.6cm polysilicon active-matrix TFT x 3 786,432 pixels (H1,024 x V768)				
Number of pixels						
Resolution		1,024 x 768 color pixels (XGA)				
Manual zoom		x1.2				
Lamp		200W UHB				
Light output (brightness)		3,200 Lumens	2,700 Lumens			
Contrast ratio		500:1				
Audio		1W				
Keystone correction		Auto Vertical Keystone				
Power supply		AC100-120V/AC220-240V				
Operating temperature		5-35°C (41-95°F)				
Input signals	Computer input	VGA, SVGA, XGA, SXGA, SXGA+, UXGA, MAC16", WXGA+				
	Video input	NTSC, NTSC4.43, PAL, SECAM, M-PAL, N-PAL HDTV: 720p@50/60, 1080i@50/60, 1080p@50/60 SDTV: 480i, 480p, 576i, 576p				
Input/output	Video input	S-Video: Mini Din 4-pin x 1, Composite video: RCA jack x 1, Component video: via D-sub x 2				
terminals	Audio input	Stereo Mini jack x 2				
	Computer input	Analog RGB: 15-pin Mini-Dsub x 2				
	Audio output	Stereo Mini jack x 1				
	Monitor output	Analog RGB: 15-pin Mini-Dsub x 1				
	USB	USB type B x 1 for mouse control				
	Control	9-pin Dsub x 1 for RS232C				
Agency certifications		UL/cUL, FCC Part15 class B, AS/NZS CISPR22 class B, CE, GOST-R				
Dimensions (WxHxD)		306 x 77 x 221mm (12.05" x 3.03" x 8.7") [excluding protruding part]				
Weight		2.2kg (4.9 lbs.).				
Standard accessories		Computer cable, Remote Control, Batteries, Lens cover, Power cord, User's manual, Security label				
Optional accessories		Lamp: DT01141, Filter set: UX36761, Laser remote control: RC-R008, Soft case: PX10692				

PROJECTION DISTANCE

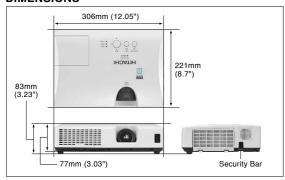
- a: LCD projector-to-screen distance
- **b**: Screen height from lens center to top
- C: Screen height from lens center to bottom



Screen Size (4:3 Screen)	a Min	a Max	b (top)	c (bottom)
30 type (inch), 0.8m	0.9m (35")	1.1m (42")	39cm (15")	7cm (3")
40 type (inch), 1.0m	1.2m (47")	1.4m (57")	52cm (21")	9cm (3")
50 type (inch), 1.3m	1.5m (59")	1.8m (71")	65cm (26")	11cm (4")
60 type (inch), 1.5m	1.8m (71")	2.2m (85")	78cm (31")	13cm (5")
70 type (inch), 1.8m	2.1m (83")	2.5m (100")	91cm (36")	15cm (6")
80 type (inch), 2.0m	2.4m (95")	2.9m (114")	105cm (41")	17cm (7")
90 type (inch), 2.3m	2.7m (107")	3.3m (128")	118cm (46")	20cm (8")
100 type (inch), 2.5m	3.0m (119")	3.6m (143")	131cm (51")	22cm (9")
120 type (inch), 3.0m	3.6m (143")	4.4m (171")	157cm (62")	26cm (10")
150 type (inch), 3.8m	4.5m (179")	5.4m (215")	196cm (77")	33cm (13")
200 type (inch), 5.1m	6.1m (238")	7.3m (286")	261cm (103")	44cm (17")
250 type (inch), 6.4m	7.6m (298")	9.1m (358")	327cm (129")	54cm (21")
300 type (inch), 7.6m	9.1m (358")	10.9m (430")	392cm (154")	65cm (26")

• Tolerance ±8% (for projection distance a) • Final specifications may vary slightly.

DIMENSIONS





Consideration for the Environment

■ Compliance with EU Directive RoHS*1

*1 RoHS is the acronym of "DIRECTIVE 2002/95/EC OF THE EUROPEAN PARLIAMENT AND OF THE COUNCIL of 27 January 2003 on the restriction of the use of certain hazardous substances in electrical and electronic equipment"

■ Reduction of resin usage in production

Use of hot runners in molds for making upper housing in order to reduce mill ends

■ Reduction of CO₂ emissions

Carton volume has been cut down to XX%*2, reducing CO2 emissions during transport. npared to Hitachi CP-XXXX projector on the basis of one carton box

Power saving mode engaged during standby

■ ECO mode

ECO mode provides power saving.

- · Design and specifications are subject to change without notice



HITACHI

Hitachi America, Ltd., Digital Media Division, Business Solutions Group 900 Hitachi Way, Chula Vista, CA 91914-3556, U.S.A. and Canada Tel: +1-800-HITACHI Fax: +1-619-591-5418 www.hitachi-america.us/digitalmedia

Hitachi Home Electronics Asia (S) Pte. Ltd. 438A Alexandra Road #01-01/02/03, Alexandra Technopark, Singapore 119967 Tel: +65-6536-2520 Fax: +65-6536-2521 www.hitachiconsumer.com.sg

Hitachi Sales (Malaysia) Sdn. Berhad (11543-V) Lot 12, Jalan Kemajuan, Bangi Industrial Estate, 43650 Bandar Baru Bangi, Selangor Darul Ehsan, Malaysia. Tel: +60-3-8926-4168 Fax: +60-3-8926-3013 www.hitachiconsumer.com.my

Hitachi Sales (Thailand), Ltd. 994 Soi Thonglor, Sukhumvit 55 Road, Klongtonnua, Vadhana Bangkok 10110, Thailand Tel: +66-2381-8381-98 Fax: +66-2381-0210/2381-0021 www.hitachi-th.com

Hitachi (Hong Kong), Ltd. 18th Floor, Ever Gain Centre, 28 On Muk Street, Shatin, N.T., Hong Kong
Hitachi Sales Corp. of Taiwan 2nd Floor, No.65, Nanking East Road, Section 3, Taipei 104, Taiwan
Hitachi Australia Pty Ltd. Level 3, 82 Waterloo Road, North Ryde, NSW 2113, Australia
Hitachi Europe Ltd. Whitebrook Park, Lower Cookham Road, Maidenhead, Berkshire, SL6 8YA, UK
Tel: +44-1628-585000 Fax: +44-1628-643404

www.hitachidigitalmedia.com

LCD Projectors

CP-X3020/CP-X2520





Packed with features that make them easy to use in various size classrooms.







CP-X2520
2,700 Lumens



More Convenient Features

- Input Source Naming Power Saving Mode Low Noise of 28dB*1 (ECO Mode) Audio Pass Through*2
 Blackboard or Whiteboard Modes at Picture Setting Daytime Mode My Button 4-Second Quick
 Start Direct Power On/Off My Text Resolution Preset and Custom Modes Auto Vertical Keystone
 Correction IR Remote Frequency Change Serial No. Label on Side Closed Caption My Source/
 Document Camera Button on Remote Controller Compatible with AMX Device Discovery
- *1 Typical. Tested in 23°C environmental conditions. *2 When in Normal mode at standby setting. It does not function in Saving mode.



3,200/2,700 Lumens High Brightness

Both projectors feature high brightness. The CP-X3020 has 3,200 lumens and the CP-X2520, 2,700 lumens.

2.2kg (4.9 lbs.) Light Weight

Even with all their functions, these projectors weight only 2.2kg (4.9 lbs.).



Front Air Exhaust

Warm air is exhausted from the front of the projector. The warm air does not blow on students to the left, right or rear. Since the students are not affected



by blowing air, they can enjoy the lesson comfortably and concentrate on the lesson.




BLANK Button

A BLANK button on the projector lets you switch quickly to a blank screen for a moment. This button is also customizable, allowing you to assign a designated function from the MY BUTTON menu.







Template Function*

When projecting onto a whiteboard, blackboard, etc., this function projects a variety of images that overlay on a blank screen or any projected image.
You can choose four types of lines, circles, and a world map with a center city that can be moved in 24-hour steps.

* Patent pending



Easy Maintenance

The lamp door is on the top and the filter cover on the side, so maintenance and replacement can be done easily.

Hybrid Filter



The Hybrid Filter requires less frequent maintenance and cleaning, making longer operation possible.



Various Security Functions

prevent unauthorized use

of the projector.

These projectors are equipped with a security bar that allows the attachment of a security chain.

By using the PIN Lock, you can limit the number of users. The MyScreen function can be used to identify the owner, and is also protected by a PIN Lock. A Transition Detector can